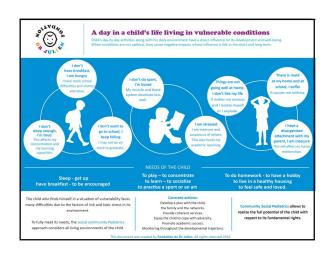
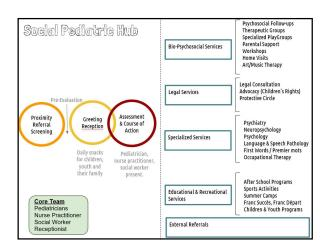





## "Community social pediatrics? "Community social pediatrics is a model of integrated social medicine developed by Dr. Gilles Julien that targets the child's needs and focuses on the strengths of the child, the extended family and the community. It brings together expertise from the medical, legal and social science fields in order to detect, reduce or eliminate sources of toxic stress or risk factors that affect the development and well-being of children from disadvantaged backgrounds". | Goals: | Identifying the needs of children in vulnerable situations and their rights that are not respected | Reducing or eliminating the sources of toxic stress that affect their development and well-being.











United Nations Convention on the Rights of the Child (1989 – 2017)

Nondiscrimination

(Article 2)
Four General
Principles

Life, survival
and
development
(Article 6)

Respect for the
child's view
(Article 12)

### 1) Children are born equal before the law, and their growth and development must be assured irrespective of differences. 2) The child's best interests must be the overriding concern in all decisions made concerning him or her. 3) Children must enjoy the rights and freedoms to which every human being is entitled. 4) The entire community must be concerned with families in need in order to better support children. 5) Children must have every opportunity to be born in good health and to develop their full potential.

world.
7) Children must be **protected**.


(Trudel, 2010)


### The Vanier CSC is implementing the first social pediatric hub in Ontario!

6) Children must be able to get educated, to have fun and to be open to the

Merci/thanks to the Local Poverty Reduction Strategy Fund,Ontario for development and implementation of Ontario's first Social Pediatric Hub. The Hub will offer accessible health and social services for children, youth and their families living in the neighborhood.

| WHAT DOES OUR COMM   | IUNITY LOOK LIKE?  | DEA  | MOGRAPHICS   |                   | A6  | E DISTR   | IBUTION   |                                   |  |
|--|--|--|--|-------------------|---|---|---|-----------------------------------|--|
|  |  | DE   |  |                   |   | E DISTR   | IBOTION   |                                   |  |
| 151  |  |  | nogrephics<br>visition in 2011   | Versier<br>16.238 | Ottowa<br>REC. 202                        | 1   |   | 0 to 6 years                      |  |
| - Level  |  |  | utation in 2011  | 15,726            | 812,129                                   | 19+ Years   | 5.00  |                                   |  |
| A STATE OF THE STA | 1  |  | elation change (NO   | 2.4%              | 2.2%                                      | REN -   | 12% 3%  | 7 to 12 years                     |  |
|  | property of  |  | Larea (square km)  | 2.9               | 2.790                                     | /   | 26 H  | 13 to 18 years                    |  |
| 14411  | Lamp II  |  | opulation per km   | 5,621             | 317                                       | _   |   | _                                 |  |
| A CONTRACTOR OF THE PARTY OF TH |  |  |  |                   |   | 45.1 Population Counts Vanier Ottown Total 16.290 852.335 |   |                                   |  |
|  | Flore Late   |  | apulation per lors <sup>2</sup>  | 202,591           | 20,500                                    | Acres 0 to 1  |   |                                   |  |
|  | the toll of  | South South  | r: 2011 Cernus, Psymission on  | Dwelling Court    | 0   | Aged 0 to 6   | yes 8   | 85 68,440                         |  |
| 11.11  | The Part of the Pa | 24   |  |                   |   | rue: 2011 Cees  | ous, Age Characteristics,                         |                                   |  |
| -11  | Cat and I to   | CRIN   | ME RATES AND CI  | VIC ENGA          |   |   |   |                                   |  |
| and a second sec |  |  |  |                   |   |   | ence of Crime*                                    |                                   |  |
| Times ( )  | 1  | a mer de   | Crimes Against the Person  |                   | Crimes Against                            |   | y Drug Offences tie                               |                                   |  |
| The same of the sa | and I have   | 16 8   | 2011   | % Change<br>since | 2011                                      | % Change  |   | Change Voter                      |  |
| Orandari Caralla Santa   | 144 711 1  |  | Actual Rate*   | 2006              | Actual Rate*                              | 2006  | Actual Rate*                                      | 2006                              |  |
| two .  | 11/2   | Van  |  |                   | 928 57.1                                  | 15.7%   | 87 5.4  | -61.2% 37.9%                      |  |
| 11 14 1100   | Lines.   | Otta   | NAS 6,381 7.2  | 22.7%             | 27,497 21.1                               | 15.1%   | 1,497 1.7   | -5.1% 64.3%                       |  |
| WHAT DO OUR FAMILIES WITH  | HOW MANY CHILDREN  |  | HOW ARE OU   | R FAMILI          | Income                                    | _   | Debt Manage<br>For Those with A Cr                |                                   |  |
| DREN (< 25 YRS OLD) LOOK LIKE?   | OLD) ARE THERE AT  | HOME?  |  | County            | Lone Person                               |   | rage Non-Mortgage                                 | Autrary Stak                      |  |
| Ottown   | Ottawa   |  | All families   | Fornities         | Fornities                                 |   | Consumer Debt                                     | Score*                            |  |
|  |  | Van  |  | 16%               | 37%                                       |   | \$16,043  | 710                               |  |
| 23% Vanier   | 19% Varies   | Otto   | 11%<br>x 2033 Small Arms and Admin   | 2%                | 26%                                       | _   | 525,450   | 759                               |  |
|  |  | 17% - Name   | Transcrince 2012, Q1, Data<br>The higher the risk score, the<br>WHAT LANGU   | AGES DO           | OUR FAMI                                  | LIES SP   | . 02018 Transtance. At<br>sents in the next year. | rights reserved.                  |  |
| ***  |  |  |  |                   | Vanier                                    | Ottewe<br>1.4%  | Ten's   | Other" Longuages                  |  |
| 25   |  |  | at longuage(s) are used  |                   |   |   |   |                                   |  |
| 57   |  |  | nglish and French / English  |                   |   |   | / Speke   | n at Horse for                    |  |
| m Married  | ast .  | 1 child  |  | Other             | 57.8%<br>57.8%                            | 77,7%   | J Vanie   | n at Horse for<br>n               |  |
| LEGEND Married   | LEGEND   | 1 child<br>2 children                                      | nglish and French / English<br>nglish Only / English and G   | Other             | 57.8%                                     |   | 1 Varie   | n                                 |  |
| m Married  | LEGEND   | 1 child<br>2 children<br>3 + children                      | nglish and French / English<br>nglish Only / English and G<br>reach Only / French and G  | Other             | 57.8%<br>51.8%                            | 77,7%<br>10.1%  | < 1 5<br>2 6<br>2 7                               | n<br>panish<br>rabic<br>urtuguese |  |
| LEGEND Married Common-law Lone-parents   | LEGEND   | 1 child<br>2 children<br>3 + children                      | nglish and French / English<br>nglish Only / English and G<br>reach Only / French and C<br>Other Only  | Other             | 57.8%<br>31.8%<br>7.2%                    | 77.7%<br>10.1%<br>10.5%                                   | < 1 5<br>2 6<br>2 7                               | n<br>panish<br>rabic              |  |
| LEGEND Married   | LEGENO   | 1 child E<br>2 children<br>5 + children                    | nglish and French / English<br>nglish Only / English and G<br>reach Only / French and C<br>other Only<br>at language(s) can resid                      | Other             | 57.8%<br>51.8%<br>7.7%<br>Vanier          | 77.7%<br>10.1%<br>10.5%<br>Ottawa                         | < 1 5<br>2 6<br>2 7                               | n<br>panish<br>rabic<br>urtuguese |  |
| LEGEND Married Common-law Lone-perents  Table of Consus Families   | LEGEND   | 1 child<br>2 children<br>3 + children<br>0ttawa<br>239,320 | nglish and French / English<br>nglish Dely / English and G<br>rench Dely / French and G<br>other Dely<br>at language(s) can resid<br>nglish and French | Other             | 57.8%<br>51.8%<br>7.7%<br>Vanier<br>55.7% | 77,7%<br>10,1%<br>10,5%<br>Ottawa<br>57,2%                | < 1 5<br>2 6<br>2 7                               | n<br>panish<br>rabic<br>urtuguese |  |








### Listening to young people in Vanier

Article 12, 1 of the UN Convention on the Rights of the Child State Parties (governments) shall assure to the child, who is capable of forming his or her views the right to express those views freely in all matters affecting them, the views of the child being given due weight in accordance with the age & maturity of the child. "Nothing about us without us".

Telus Funded Community Grant (\$20K) 2016 Listening to the Voices of Children & Youth living or going to school in Vanier



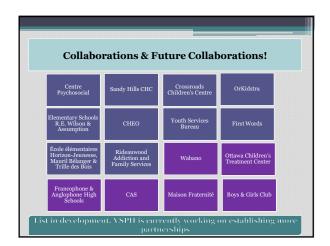








# Community Development & Counselling Counselling and crisis intervention Orientation and integration services for newcomers Food bank Recreational, prevention and training programs for youth Community activities and resources Volunteering Employment Services One-on-one meetings with employment consultants and access to job seach tools Eligibility assessment for funded programs Support for employer recruitment needs Services for Ontario blashilly Support Program recipients Gourmet Xpress social enterprise and cattering service





| Thank you et Merci |
|--------------------|
| A? Resi            |
|                    |